# **Marion County**

# Fire Code Applications Guide

This guide is intended to provide assistance in the application of the fire code in the following jurisdictions:

**Aumsville Fire District** 

**Aurora Fire District** 

**Drakes Crossing Fire District** 

**Gates Fire District** 

**Hubbard Fire District** 

**Idanha-Detroit Fire District** 

**Jefferson Fire District** 

**Keizer Fire District** 

**Marion County Fire District #1** 

**Mill City Fire District** 

**Monitor Fire District** 

Mt. Angel Fire District

Salem Fire Department

Salem Suburban Fire District

**Silverton Fire District** 

St. Paul Fire District

**Stayton Fire District** 

**Sublimity Fire District** 

**Turner Fire District** 

**Woodburn Fire District** 

Revised 4/06

### **Notes to Users**

#### **Local Development Codes**

Check the local city or county development code to determine the applicability of roadway standards as it relates to conflicts with this guide and/or the adopted fire code.

# ORS 368.039 Road standards adopted by local government supersede standards in fire codes; consultation with fire agencies.

- (1) When the governing body of a county or city adopts specifications and standards, including standards for width, for roads and streets under the jurisdiction of the governing body, such specifications and standards shall supersede and prevail over any specifications and standards for roads and streets that are set forth in a uniform fire code adopted by the State Fire Marshal, a municipal fire department or a county firefighting agency.
- (2) This section applies to specifications and standards for roads and streets adopted by the governing body of a county or city in a charter, acknowledged comprehensive plan or ordinance adopted pursuant to ORS chapter 92, 203, 221 or 368.
- (3) Before adopting or amending any comprehensive plan, land use regulation or ordinance that establishes specifications and standards for roads and streets, a governing body of a county or city shall consult with the municipal fire department or other local firefighting agency concerning the proposed specifications and standards. The county or city governing body shall consider the needs of the fire department or firefighting agency when adopting the final specifications and standards.

#### **Dispute Resolution Process**

The Office of State Fire Marshal's (OSFM), Dispute Resolution Process allows an aggrieved party to dispute inspection findings of the local fire marshal. This process allows the aggrieved party to ask for a "second opinion" but does not supersede the local or State Fire Marshal's appeal process. The local fire marshal, through the OSFM, arranges a conference call with the aggrieved party and on-call code experts from other jurisdictions and industry. The on-call group discusses the case and the local fire marshal takes the group's second opinion into consideration when rendering a decision in writing to the aggrieved party. The goal of the OSFM is to conduct the conference call within 48 hours (two business days) for new construction and no more than seven business days for maintenance issues of the notice of dispute. Aggrieved parties who are not satisfied with the findings can appeal the decision to a local appeals board, if available, otherwise to the OSFM.

#### Preamble/Authority and Scope

The above jurisdictions have elected to administer and enforce the Oregon Fire Code under the authority granted to them by ORS 476.030 or ORS 476.060. The Oregon Fire Code is the International Fire Code, 2003 Edition, as published and copyrighted by the International Code Council, which has been amended and adopted by the Oregon State Fire Marshal's Office. In order to further the Oregon State Fire Marshal's goal of promoting fire code consistency throughout the state, the above jurisdictions have agreed to reduce local amendments.

Nevertheless, the above jurisdictions have prepared this Applications Guide to provide good faith guidance to building officials, contractors, business owners, the public, and fire marshals on local interpretations and practices that are considered to be in compliance with the Oregon Fire Code. The intent is to clarify aspects of the code that are vague or non-specific by addressing selected issues under normal conditions. This Applications Guide does not create or replace code provisions, and is not an adopted policy of the above jurisdictions. The reader is cautioned that the guidance detailed in this Applications Guide may or may not apply to their specific situation, and that the designated authority for each jurisdiction retains final authority to determine compliance.

## **Jurisdiction Contact Information**

#### **Aumsville Fire District**

P.O. Box 247 Aumsville, OR 97325 Ph. 503-749-2894 Fax 503-749-2182

#### **Aurora Fire District**

PO Box 231 Aurora, OR 97002 Ph. 503-266-5003

#### **Drakes Crossing Fire District**

19364 Powers Creek Loop NE Silverton, OR 97381 Ph. 503-873-4397 Fax 503-873-6868

#### **Gates Fire District**

P.O. Box 594 Gates, OR 97346 Ph. 503-897-2929 Fax 503-897-2929

#### **Hubbard Fire District**

PO Box 378 Hubbard, OR 97032 Ph. 503-981-9454 Fax 503-981-0729 www.open.org/~hfdfire

#### **Idanha-Detroit Fire District**

P.O. Drawer B Detroit, OR 97342 Ph. 503-854-3494 Fax 503-854-3238

#### **Jefferson Fire District**

PO Box 911 Jefferson, OR 97352 Ph. 503-327-2822 Fax 503-327-2279 www.jeffersonfire.org

#### **Keizer Fire District**

661 Chemawa Rd. NE Keizer, OR 97303 Ph. 503-390-9111 Fax 503-390-8299 www.keizerfire.com

#### **Marion County Fire District #1**

300 Cordon Rd. NE Salem, OR 97301 Ph. 503-588-6529 Fax 503-588-6537 www.mcfd1.com

#### **Mill City Fire District**

P.O. Box 414 Mill City, OR 97360 Ph. 503-897-2390 Fax 503-897-2390

#### **Monitor Fire District**

34823 S. Barlow Rd. Woodburn, OR 97071 Ph. 503-634-2326 Fax 503-634-2600

#### Mt. Angel Fire District

P.O. Box 960 Mt. Angel, OR 97362 Ph. 503-845-2348 Fax 503-845-2855 www.open.org/~mafd/

#### **Salem Fire Department**

370 Trade St. SE Salem, OR 97301 Ph. 503-588-6245 Fax 503-588-6371 www.cityofsalem.net

#### Salem Suburban Fire District

370 Trade St. SE Salem, OR 97301 Ph. 503-581-7788 Fax 503-581-0152

#### Silverton Fire District

819 Rail Way NE Silverton, OR 97381 Ph. 503-873-5328 Fax 503-873-2805

#### Office of State Fire Marshal

4760 Portland Rd NE Salem, OR 97305 (503) 373-1540 www.oregon.gov/OOHS/SFM/

#### St. Paul Fire District

P.O. Box 144 St. Paul, OR 97137 Ph. 503-633-4602 Fax 503-633-4601

#### **Stayton Fire District**

P.O. Box 8 Stayton, OR 97383 Ph. 503-769-2601 Fax 503-7691487 www.staytonfire.org

#### **Sublimity Fire District**

P.O. Box 911 Sublimity, OR 97385 Ph. 503-769-3282 Fax 503-769-4579

#### **Turner Fire District**

P.O. Box 10 Turner, OR 97392 Ph. 503-743-2190 Fax 503-743-3604 www.turnerfire.com

#### **Woodburn Fire District**

1776 Newberg Hwy. Woodburn, OR 97071 Ph. 503-982-2360 Fax 503-981-5004 www.woodburnfire.com

# **Table of Contents**

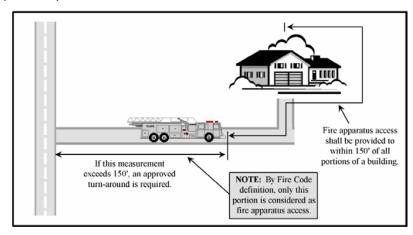
Fire	e Apparatus Access	5
	Fire Apparatus Access Road Exceptions	5
	Access Road Distance from Buildings	5
	Dead-End Roads & Turnarounds	5
	Turnouts	5
	Multiple Access Roads Required	5
	Grade	5
	Multiple Access Road Separation	6
	Width & Vertical Clearance	6
	Aerial Fire Apparatus Road Width	6
	Surface & Load Capacities	6
	Bridges	6
	Turning Radius	6
	Gates	6
	No Parking Signs	7
	Painted Curbs	7
Fire	efighting Water Supplies	7
	Firefighting Water Supplies Exceptions	7
	Commercial Building Fire Flow	7
	Single-Family Dwelling Fire Flow	7
	Rural & Suburban Dwelling Fire Flow	7
	Access and Water Supply During Construction	7
	Premise Identification	7
Fire	e Hydrants	8
	Fire Hydrants for Commercial Buildings	8
	Fire Hydrants for One- and Two-Family Dwellings	
	Fire Hydrant Distribution & Spacing	8
	Existing Fire Hydrants	8
	Hydrant Distance from Access Road	g
	Reflective Markers	g
	Hydrant & Fire Department Connection Proximity	g
Kev	y Boxes	9
•	Required Key Boxes	c

### **Fire Apparatus Access**

**FIRE APPARATUS ACCESS ROAD EXCEPTIONS:** The requirements for fire apparatus access may be modified as approved by the fire code official where any of the following apply: (OFC 503.1.1 Exception)

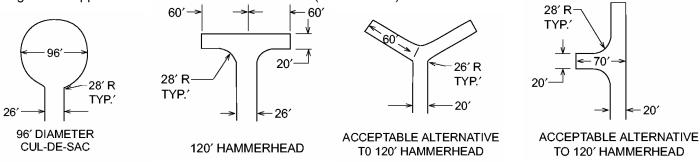
- 1) Buildings are equipped throughout with an approved automatic fire sprinkler system (the approval of this alternate method of construction shall be accomplished in accordance with the provisions of ORS 455.610(5)).
- 2) Fire apparatus access roads cannot be installed because of location on property, topography, waterways, nonnegotiable grades or other similar conditions, and an approved alternative means of fire protection is provided.
- 3) There are not more than two Group R-3 or Group U occupancies.

FIRE APPARATUS ACCESS ROAD DISTANCE FROM BUILDING AND TURNAROUNDS: Access roads shall be within 150' feet of all portions of the exterior wall of the first story of the building as measured by an approved route around the exterior of the building. An approved turnaround is required if the remaining distance to an approved intersecting roadway, as measured along the fire apparatus access road, is greater than 150' feet. (OFC 503.1.1)

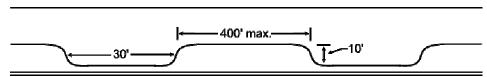


<u>**DEAD END ROADS:**</u> Dead end fire apparatus access roads in excess of 150' feet in length shall be provided with an approved turnaround.

Diagrams of approved turnarounds are shown below: (OFC 503.2.5)



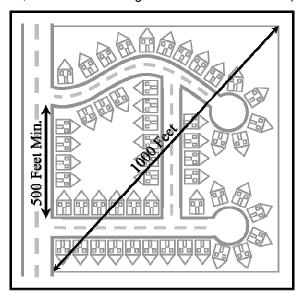
**TURNOUTS:** When a fire apparatus access road exceeds 400' feet in length, turnouts 10' feet wide and 30' feet long shall be provided in addition to the required road width and shall be placed no more than 400' feet apart, unless otherwise approved by the fire code official. These distances may be adjusted based on visibility and sight distances. (OFC Chapter 5)



<u>MULTIPLE ACCESS ROADS:</u> Developments of one- and two-family dwellings where the number of dwelling units exceeds 30, multiple-family residential projects having more than 100 dwelling units and where vehicle congestion, adverse terrain conditions or other factors that could limit access, as determined by the fire code official, shall be provided with not less than two approved means of access. Exceptions may be allowed for approved automatic sprinkler system. The approval of fire sprinklers as an alternate shall be accomplished in accordance with the provisions of ORS 455.610(5). (OFC D106 & D107)

**GRADE:** Fire apparatus access roadway grades shall not exceed 10% percent. Intersections and turnarounds shall be level (maximum 5%) with the exception of crowning for water run-off. When fire sprinklers are installed, a maximum grade of 15% may be allowed. The approval of fire sprinklers as an alternate shall be accomplished in accordance with the provisions of ORS 455.610(5). (OFC D103.2)

<u>MULTIPLE ACCESS ROADS SEPARATION:</u> Where two access roads are required, they shall be placed a distance apart equal to not less than one half of the length of the maximum overall diagonal dimension of the property or area to be served, measured in a straight line between accesses. (OFC D104.3 & D107.1)



FIRE APPARATUS ACCESS ROAD WIDTH AND VERTICAL CLEARANCE: Fire apparatus access roads shall have an unobstructed driving surface width of not less than 20' feet (26' feet adjacent to fire hydrants (OFC D103.1)) and an unobstructed vertical clearance of not less than 13' feet 6" inches. (OFC 503.2.1 & D103.1)

Note: When serving two or less dwelling units and accessory buildings, the driving surface may be reduced to 12' feet, although the unobstructed width shall be 20' feet. Turning radii for curves and turnarounds on reduced width roads shall be not less than 28' feet and 48' feet respectively, measured from the same center point.

<u>AERIAL FIRE APPARATUS ROAD WIDTH:</u> Buildings more than 30' feet in height shall have fire apparatus access roads constructed for use by aerial apparatus with an unobstructed driving surface width of not less than 26' feet. (OFC D105.2)

<u>SURFACE AND LOAD CAPACITIES:</u> Fire apparatus access roads shall be of an all-weather surface that is easily distinguishable from the surrounding area and is capable of supporting not less than 12,500 pounds point load (wheel load) and 75,000 pounds live load (gross vehicle weight). Documentation from a registered engineer that the final construction is in accordance with approved plans or the requirements of the Fire Code may be requested. (OFC D102.1)

BRIDGES: Private bridges shall be designed and constructed in accordance with the State of Oregon Department of Transportation and American Association of State Highway and Transportation Officials Standards Standard Specification for Highway Bridges. A building permit shall be obtained for the construction of the bridge if required by the building official of the jurisdiction where the bridge is to be built. The design engineer shall prepare a special inspection and structural observation program for approval by the building official. The design engineer shall give in writing final approval of the bridge to the fire district after construction is completed. Maintenance of the bridge shall be the responsibility of the party(ies) that use(s) the bridge for access to their property(ies). The fire district may at any time, for due cause, ask that a registered engineer inspect the bridge for structural stability and soundness at the expense of the property owner(s) the bridge serves. (OFC 503.2.6)

**TURNING RADIUS:** The inside turning radius and outside turning radius shall be not less than 28' feet and 48' feet respectively, measured from the same center point. (OFC 503.2.4 & Appendix D)

GATES: Gates securing fire apparatus roads shall comply with all of the following: (OFC D103.4)

- ♦ Minimum unobstructed width shall be 16 feet, or two 10 foot sections with a center post or island.
- Gates serving one- or two-family dwellings shall be a minimum of 12 feet in width.
- Gates shall be set back at minimum of 30 feet from the intersecting roadway.
- Gates shall be of the swinging or sliding type
- ♦ Manual operation shall be capable by one person
- ◆ Electric gates shall be equipped with a means for operation by fire department personnel
- ◆ Locking devices shall be approved.

**NO PARKING SIGNS:** Where fire apparatus roadways are not of sufficient width to accommodate parked vehicles and 20' feet of unobstructed driving surface, "No Parking" signs shall be installed on one or both sides of the roadway and in turnarounds as needed. Roads 26' feet wide or less shall be posted on both sides as a fire lane. Roads more than 26' feet wide to 32' feet wide shall be posted on one side as a fire lane.

Signs shall read "NO PARKING - FIRE LANE" and shall be installed with a clear space above grade level of 7' feet. Signs shall be 12" inches wide by 18" inches high and shall have red letters on a white reflective background. (OFC D103.6)



**PAINTED CURBS:** Where required, fire apparatus access roadway curbs shall be painted red and marked "NO PARKING FIRE LANE" at approved intervals. Lettering shall have a stroke of not less than one (1") inch wide by six (6") inches high. Lettering shall be white on red background. (OFC 503.3)

# Firefighting Water Supplies

**<u>FIREFIGHTING WATER SUPPLY EXCEPTIONS:</u>** The requirements for firefighting water supplies may be modified as approved by the fire code official where any of the following apply: (OFC 503.1.1 Exception)

- 1) Buildings are equipped throughout with an approved automatic fire sprinkler system (the approval of this alternate method of construction shall be accomplished in accordance with the provisions of ORS 455.610(5)).
- 2) There are not more than two Group R-3 or Group U occupancies.

<u>COMMERCIAL BUILDINGS - FIRE FLOW:</u> The minimum fire flow and flow duration for buildings other than oneand two-family dwellings shall be determined according to OFC Appendix B. The required fire flow for a building shall not exceed the available GPM in the water delivery system at 20 psi.

<u>SINGLE FAMILY DWELLINGS - REQUIRED FIRE FLOW:</u> The minimum available fire flow for one and two-family dwellings served by a municipal water supply shall be 1,000 gallons per minute. If the structure(s) is (are) 3,600 square feet or larger, the required fire flow shall be determined according to OFC Appendix B. (OFC B105.1)

**RURAL BUILDINGS - REQUIRED FIRE FLOW:** Required fire flow for rural and suburban areas in which adequate and reliable water supply systems do not exist may be calculated in accordance with National Fire Protection Association Standard 1142, 2001 Edition, when approved by the fire code official. Please contact the Fire Marshal's Office for special assistance and other requirements that may apply. (OFC B103.3)

ACCESS AND FIRE FIGHTING WATER SUPPLY DURING CONSTRUCTION: Approved fire apparatus access roadways and fire fighting water supplies shall be installed and operational prior to any combustible construction or storage of combustible materials on the site. (OFC 501.4)

**PREMISE IDENTIFICATION:** Buildings shall have address numbers or approved identification placed in a position that is plainly legible and visible from the access road fronting the property. Numbers shall contrast with their background and shall be a minimum of 4" inches high with a minimum stroke width of ½" inch. (OFC 505.1)

Check the local city or county development code for additional or alternative requirements.

## **Fire Hydrants**

<u>FIRE HYDRANTS – COMMERCIAL BUILDINGS:</u> Where a portion of the building is more than 400 feet from a hydrant on a fire apparatus access road, as measured in an approved route around the exterior of the building, on-site fire hydrants and mains shall be provided. (OFC 508.5.1)

Note: This distance may be increased to 600' feet for buildings equipped throughout with an approved automatic sprinkler system.

FIRE HYDRANTS – ONE- AND TWO-FAMILY DWELLINGS & ACCESSORY STRUCTURES: Where a portion of a structure is more than 600 feet from a hydrant on a fire apparatus access road, as measured in an approved route around the exterior of the structure(s), on-site fire hydrants and mains shall be provided. (OFC 508.5.1)

<u>FIRE HYDRANT NUMBER AND DISTRIBUTION:</u> The minimum number and distribution of fire hydrants available to a building shall not be less than that listed in Table C 105.1. See page 9 for hydrant proximity to FDC. (OFC Appendix C)

TABLE C105.1
NUMBER AND DISTRIBUTION OF FIRE HYDRANTS

FIRE-FLOW REQUIREMENT (gpm)	MINIMUM NUMBER OF HYDRANTS	AVERAGE SPACING BETWEEN HYDRANTS <sup>a, b, c</sup> (feet)	MAXIMUM DISTANCE FROM ANY POINT ON STREET OR ROAD FRONTAGE TO A HYDRANT <sup>d</sup>
1,750 or less	1	500	250
2,000-2,250	2	450	225
2,500	3	450	225
3,000	3	400	225
3,500-4,000	4	350	210
4,500-5,000	5	300	180
5,500	6	300	180
6,000	6	250	150
6,500-7,000	7	250	150
7,500 or more	8 or more <sup>e</sup>	200	120

For SI: 1 foot = 304.8 mm, 1 gallon per minute = 3.785 L/m.

#### Considerations for placing fire hydrants may be as follows: (OFC C104)

- Existing hydrants in the area may be used to meet the required number of hydrants as approved. Hydrants that are up to 600 feet away from the nearest point of a subject building that is protected with fire sprinklers may contribute to the required number of hydrants. (OFC 508.5.1)
- Hydrants that are separated from the subject building by railroad tracks shall not contribute to the required number of hydrants unless approved by the fire code official.
- Hydrants that are separated from the subject building by divided highways or freeways shall not contribute to the required number of hydrants. Heavily traveled collector streets only as approved by the fire code official.
- Hydrants that are accessible only by a bridge shall be acceptable to contribute to the required number of hydrants only if approved by the fire code official.
- When evaluating the placement of hydrants at apartment or industrial complexes the first hydrant(s) to be placed shall be at the primary access and any secondary access to the site. After these hydrants have been placed other hydrants shall be sited to meet the above requirements for spacing and minimum number of hydrants.

a. Reduce by 100 feet for dead-end streets or roads.

b. Where streets are provided with median dividers which can be crossed by fire fighters pulling hose lines, or where arterial streets are provided with four or more traffic lanes and have a traffic count of more than 30,000 vehicles per day, hydrant spacing shall average 500 feet on each side of the street and be arranged on an alternating basis up to a fire-flow requirement of 7,000 gallons per minute and 400 feet for higher fire-flow requirements.

c. Where new water mains are extended along streets where hydrants are not needed for protection of structures or similar fire problems, fire hydrants shall be provided at spacing not to exceed 1,000 feet to provide for transportation hazards.

d. Reduce by 50 feet for dead-end streets or roads.

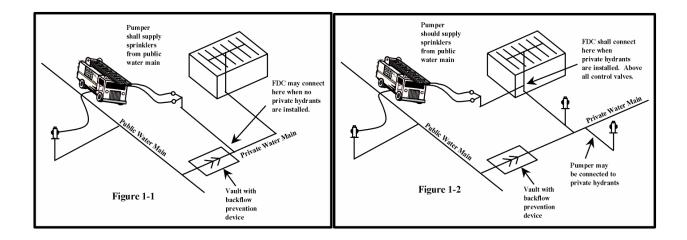
e. One hydrant for each 1,000 gallons per minute or fraction thereof

**FIRE HYDRANT DISTANCE FROM AN ACCESS ROAD:** Fire hydrants shall be located not more than 15' feet from an approved fire apparatus access roadway unless approved by the fire code official. (OFC C102.1)

**REFLECTIVE HYDRANT MARKERS:** Fire hydrant locations shall be identified by the installation of reflective markers. The markers shall be blue. They shall be located adjacent and to the side of the centerline of the access road way that the fire hydrant is located on. In case that there is no center line, then assume a centerline, and place the reflectors accordingly. (OFC 508.5.4)

**FIRE HYDRANT/FIRE DEPARTMENT CONNECTION:** A fire hydrant shall be located within 100' feet of a fire department connection (FDC). Fire hydrants and FDC's shall be located on the same side of the fire apparatus access roadway. (OFC C102.1 & NFPA 14)

FDCs shall normally be remote except when approved by the fire code official.



# **Key Boxes**

**KEY BOX:** A key box for building access may be required. Please contact the appropriate jurisdiction for location requirements or for an order form and instructions regarding installation and placement. (OFC 506)